# Investor Conference Call – FY2021 Third Quarter Ended February 28, 2021

April 16, 2021 at 1:00 p.m. ET



#### **Forward-Looking Statements**

This presentation contains certain statements that are considered forwardlooking statements within the Securities Act of 1933, as amended, and the Exchange Act of 1934, as amended. Forward-looking statements, which are based on certain assumptions and describe our future plans, strategies and expectations, are generally identified by our use of words such as "intend," "plan," "may," "should," "will," "project," "estimate," "anticipate," "believe," "expect," "continue," "potential," "opportunity" and similar expressions, whether in the negative or affirmative. All statements about future expectations or projections are forward-looking statements. Although we believe that the expectations reflected in our forward-looking statements are based on reasonable assumptions, actual results and performance may differ materially from our forward-looking statements. Factors that could cause future results to vary from our forward-looking statements about our current expectations are included in our annual and quarterly periodic reports filed with the U.S. Securities and Exchange Commission. Except as required by law, we undertake no obligation to update or publicly release any revisions to forward-looking statements to reflect events, circumstances or changes in expectations after the date on which the statement is made.



#### **Non-GAAP Financial Measures**

During our discussion, we review certain non-GAAP adjusted financial measures. Please refer to our Form 10-Q for the third quarter ended February 28, 2021, of our fiscal year 2021, as filed with the SEC and posted on the CFC website, for a discussion of why we believe our adjusted measures provide useful information in analyzing CFC's financial performance and the reconciliation to the most comparable GAAP measures.



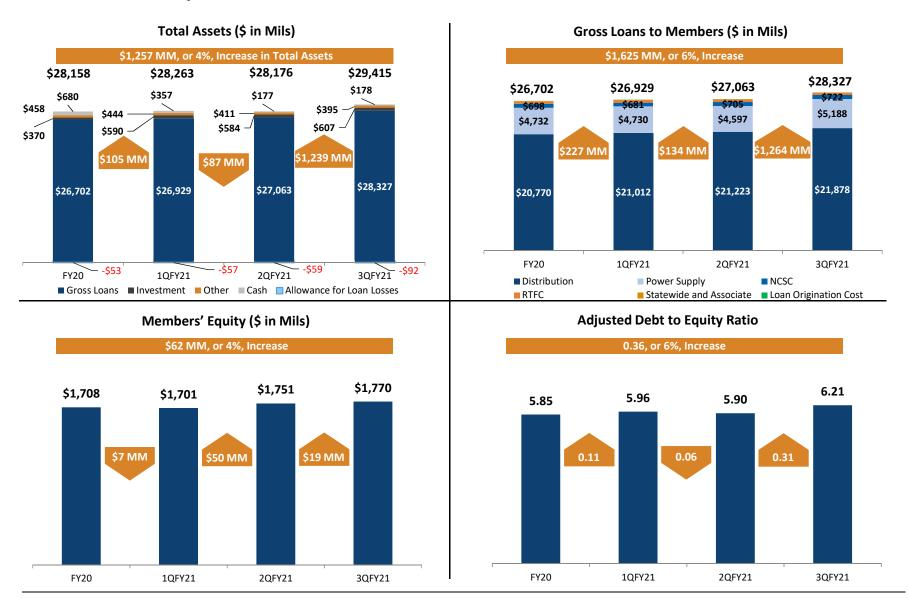
### **Financial Performance**

J. Andrew Don, Chief Financial Officer



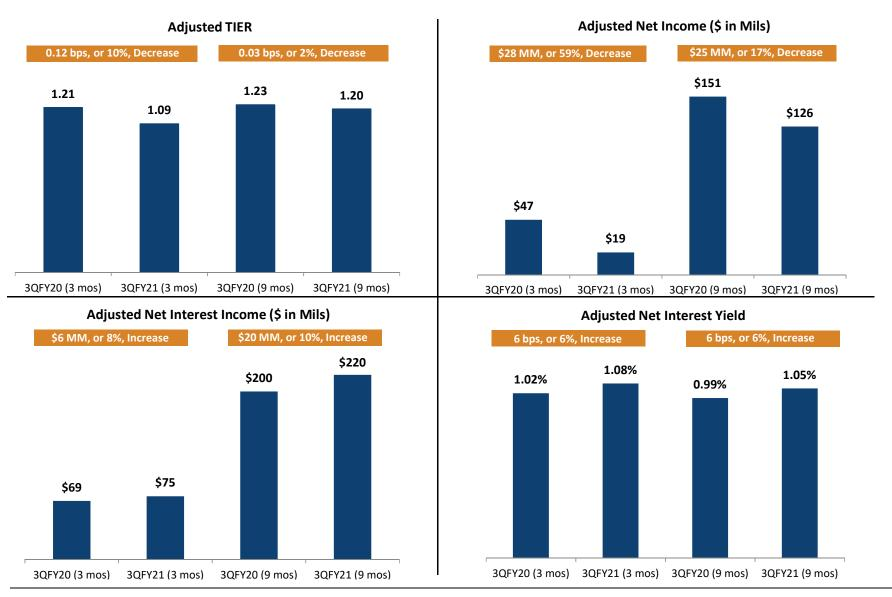


#### **3QFY21 Financial Results – Balance Sheet**





#### **3QFY21 Financial Results – Income Statement**

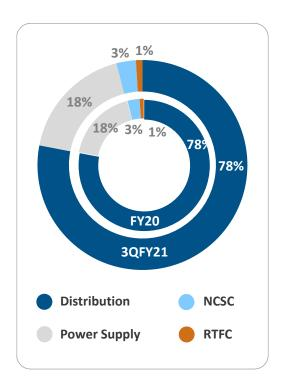


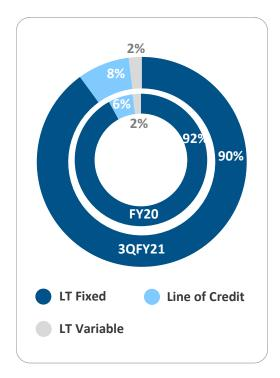


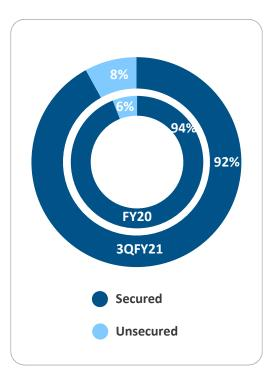
#### **Loan Portfolio Overview**

#### **CFC's Electric Cooperative Borrowers/Members:**

- Provide an essential service to their customers/owners
- Experience limited competition
- Generally serve exclusive territories with majority number of customers being residential
- Demonstrate stable operating and strong financial performance
- Are not rate regulated in the majority of states



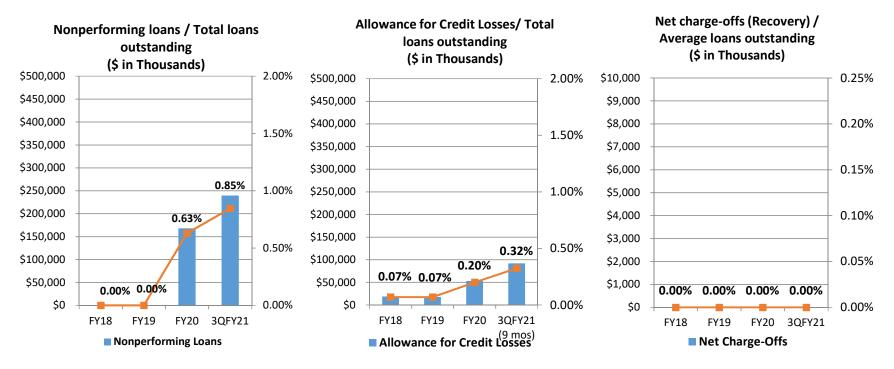






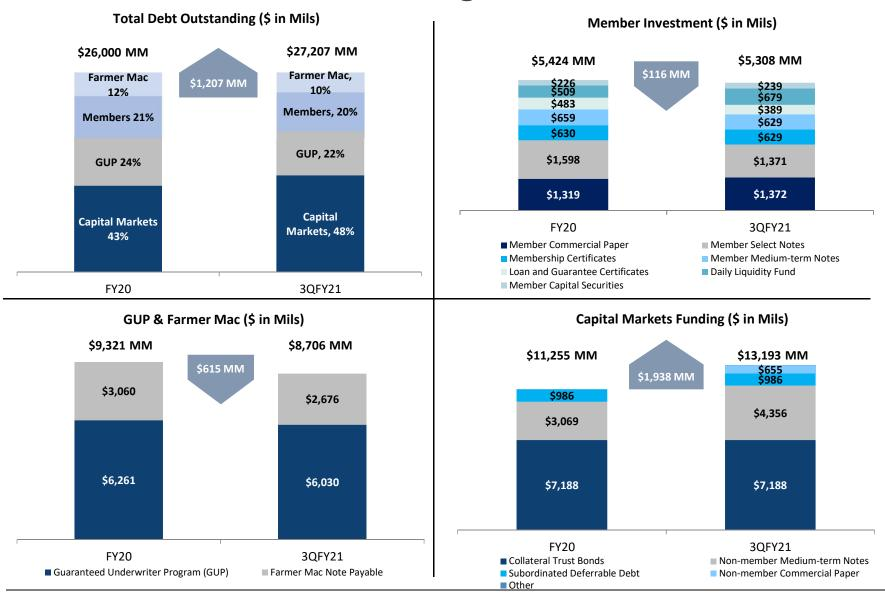
#### **Credit Performance**

- The overall credit quality of the loan portfolio continued to remain sound and strong.
- During CFC's 51-year history, in the electric utility portfolio, there have only been 17 defaults including Brazos Electric. Of the 16 defaults prior to the Brazos default, only six resulted in losses which totaled \$86 million in net write-offs.
- CFC had no charge-offs during the three and nine months ended February 28, 2021.
   Historically, CFC has had low levels of charge-offs, loan defaults, nonperforming loans, and delinquencies.



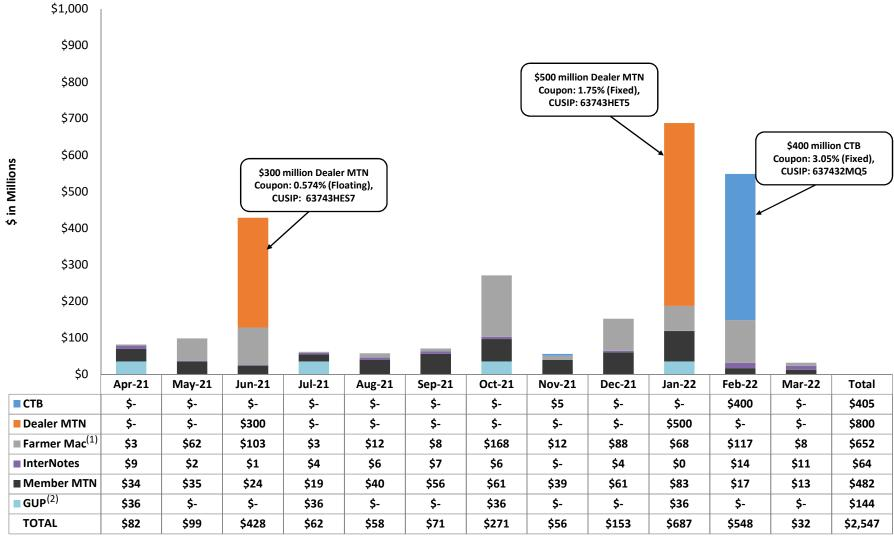


#### **Debt Funding Sources**





#### Monthly Debt Maturity/Amortization Schedule

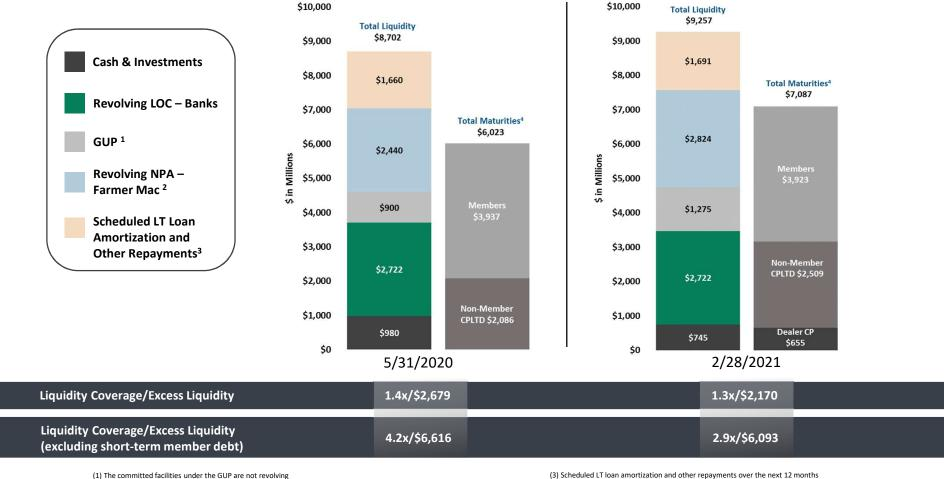


Note: Our members traditionally roll over their MTN investments at maturity. Data as of 3/31/2021



#### **Liquidity Management**

• CFC is a well-known seasoned issuer and believes it has adequate access to both longterm and short-term funding options





<sup>(2)</sup> Revolving NPA - Farmer Mac is subject to market conditions



<sup>(4)</sup> Short-term debt maturities include long-term debt maturities over the next 12 months

#### Projected Sources and Uses of Liquidity as of 2/28/2021

(\$ in Mils.)	LT Debt Maturities	Projected Net Loan Growth	Other Sources/(Uses) of Cash	Projected Cash Needs	Projected LT Debt Issuances
5/31/21	\$707	\$326	\$608	\$425	\$300
8/31/21	548	406	262	692	683
11/30/21	398	128	116	410	357
2/28/22	1,352	269	(230)	1,851	1,821
5/31/22	549	(78)	196	275	207
8/31/22	292	181	249	224	233
Totals	\$3,846	\$1,232	\$1,201	\$3,877	\$3,601

<sup>\*</sup> Refer to Page 50 of 10-Q for more details



#### **Key Takeaways**

#### Strong Credit Ratings

#### High Quality Loan Portfolios

#### Strong Member Support

## Healthy Funding & Liquidity Profile

Fitch: F1 (Short-Term); A+ (Senior Secured); A (Senior Unsecured); Stable Outlook (Last commented on 10/5/20)

Moody's: P-1 (Short-Term); A1 (Senior Secured); A2 (Senior Unsecured); Stable Outlook (Last commented on 11/20/20)

S&P: A-2 (Short-Term); A-(Senior Secured); A- (Senior Unsecured); Negative Outlook (Last commented on 3/5/21)

Management's long-term incentives are tied to CFC credit ratings

99% of loans are to rural electric systems

92% of loans are on a senior secured basis

0.32% total allowance coverage ratio

Low levels of charge-offs, loan defaults, nonperforming loans, and delinquencies historically

20% of funding is from member-owners

Historically low reinvestment risk on member investments

Total members' equity at \$1.8 billion as of 2/28/2021, a 36% increase from \$1.3 billion as of 5/31/2016

Diversified funding sources (Cash, investments, bank lines, GUP & Farmer Mac)

1.3x times liquidity coverage ratio over the next 12 months

2.9x times liquidity coverage ratio over the next 12 months, excluding short-term debt maturities related to member investments





